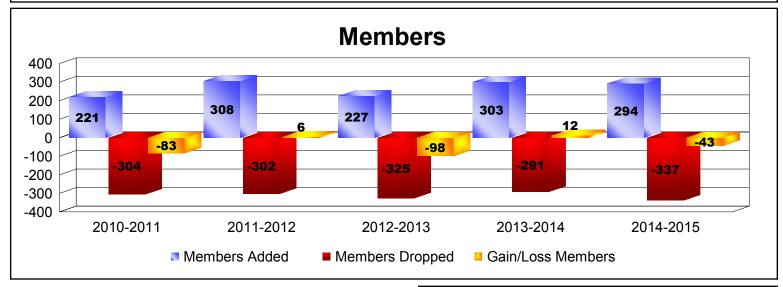
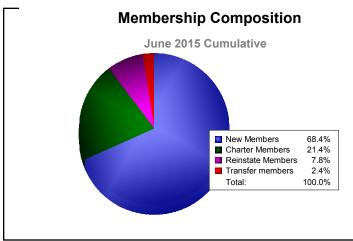
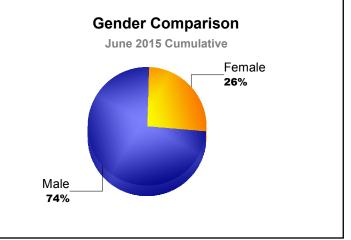
Year	New Clubs	Dropped Clubs	Gain/ Loss Clubs	New Members	Charter Members	Reinstate Members	Transfer Members	Total Member Added	Total Members Dropped	Gain/ Loss Members
2010-2011	0	-3	-3	182	0	29	10	221	-304	-83
2011-2012	3	-2	1	197	74	28	9	308	-302	6
2012-2013	2	-3	-1	150	51	12	14	227	-325	-98
2013-2014	2	0	2	196	78	21	8	303	-291	12
2014-2015	2	-4	-2	201	63	23	7	294	-337	-43
Average	2	-2	-1	185	53	23	10	271	-312	-41
3 2 1 0 -1 -2 -3 -4	-3	-3	3		2-3		2 0	2 2	-2	
2010-2011			2011-2012 New Clubs		2012-20				2014-2015	







MBR0065